

A Quarterly Travel Barometer

May/June 2000

Winter 1999-00 Statewide Pulse

Statewide travel indicators for the Winter 1999-00 season (December-February) are included in the following table. Winter trends for the last 3-5 years are shown in the charts on the next two pages. These charts include: airport enplanements, lodging occupancy and average daily rate, and riverboat gaming casino admissions.

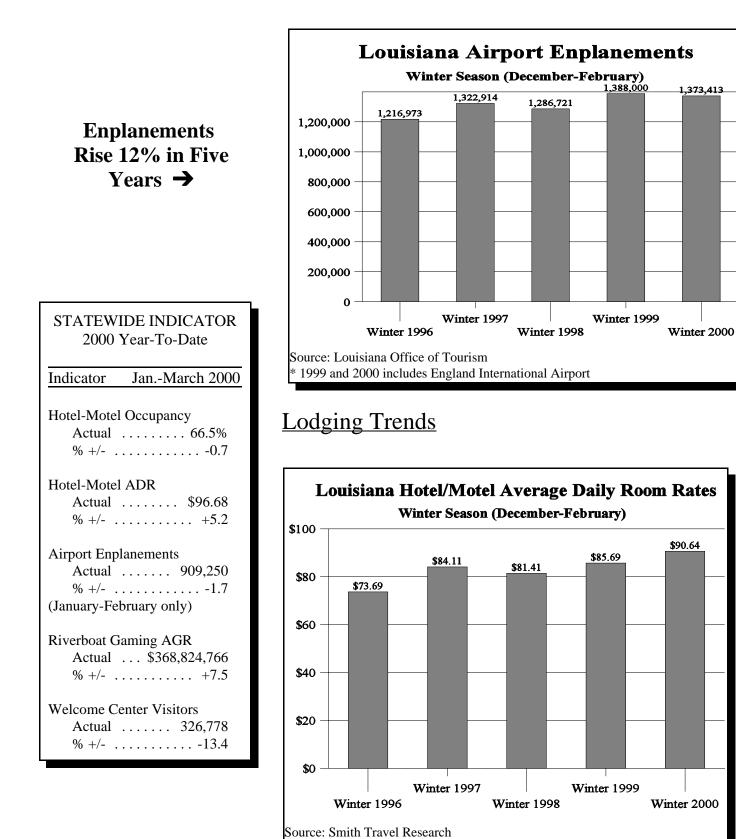
Category	1999/00	1998/99	% +/-
Airport Passenger Boardings			
All Metropolitan Airports	1,373,413	1,388,000	-1.1%
Hotel-Motel Trend			
Statewide Occupancy Rate			
December	49.5	51.0	-2.9%
January	56.5	58.3	-3.1%
February	68.2	70.1	-2.7%
Statewide Average Daily Rate			
December	\$85.54	\$75.14	11.2%
January	\$92.93	\$85.28	9.0%
February	\$93.46	\$96.65	-3.3%
Statewide Riverboat Gaming \$ Total AGR	348,980,104	\$333,419,494	4.7%
Welcome Centers (State)	296,694	345,690	-14.2%
Local Tourism Information			
Centers (30)	67,204	77,772	-13.6%
Commercial Campgrounds Occupan	cv Rate (7)		
December	29.3	30.9	-5.4%
January	35.8	34.7	3.2%
February	40.8	42.7	-4.4%
Parks, Attractions,			
and Museums(67)	1,212,108	1,241,819	-2.4%
Plantation Homes(6)	28,527	30,850	-7.5%
Public Campgrounds(15)	208,576	206,644	0.9%
Historical Museums and	200,270	200,011	0.970
Historic Sites(25)	143,824	135,011	6.5%
Gardens, Zoos, and Wildlife Areas(6		370,793	-5.3%
Others(15)	515,258	540,636	-4.7%

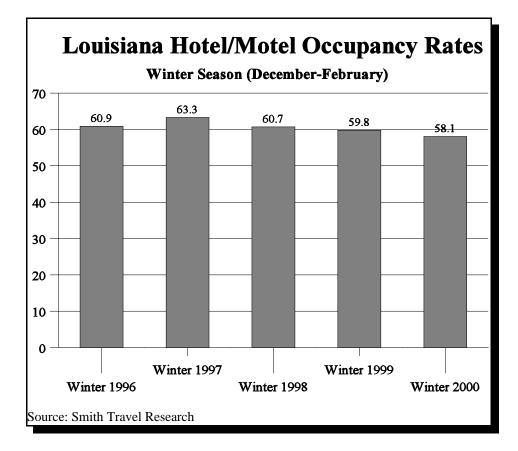


INSIDE THIS ISSUE

Statewide Pulse1	
Regional Summaries4	
Nationwide Indicators 6	

Airport Enplanement Trends







factors that will make direct comparisons versus last year somewhat more difficult. January started slowly, affected by the Y2K carry-over that hurt travel in the early weeks of the month. Domestic air for the month rose only a modest 0.4%; international traffic, just 1.5%



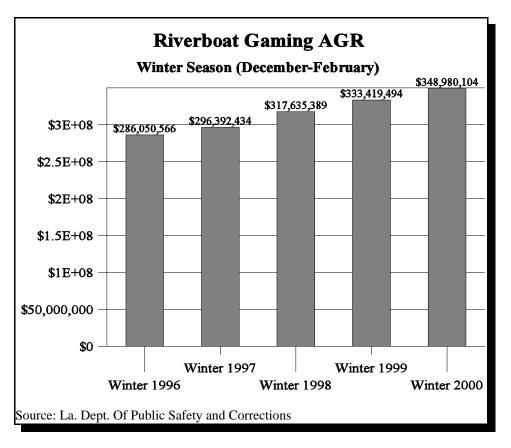
I his will mean, relative to year ago, a weaker March and a stronger April. Winter vacation travel bookings at warmweather resorts have become noticeably stronger as the season unfolds."

> James V. Cammisa, Jr. Travel Industry Analyst

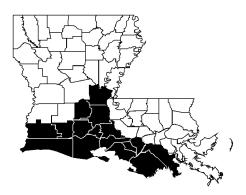
Riverboat Gaming Trends Regional Summaries

CATEGORY	1999/00	1998/99	% +/-
Greater New Orleans			
Airport Passenger Boardings New Orleans International	1,081,601	1,077,761	0.4%
Hotel-Motel Trend			
New Orleans Occupancy Rate	52.0	50.0	4 10/
December	52.9	50.8	4.1%
January	62.0	63.6	-2.5%
February	75.9	75.4	0.7%
New Orleans Visitor Center	28,651	27,143	5.6%
Slidell Visitor Center	76,979	82,525	-6.7%
Kentwood Visitor Center	24,419	28,364	-13.9%
Pearl River Center	34,679	36,912	-6.0%
Parks, Attractions, Museums	749,681	780,142	-3.9%

Plantation Country



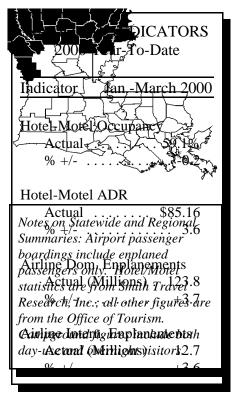
the second second)



Airport Passenger Boardings Baton Rouge Metro Airport	92,606	101,156	-8.5%
Hotel-Motel Trend Baton Rouge Occupancy Rate December January February	47.3 51.1 62.9	54.7 55.2 67.9	-13.5% -8.1% -7.4%
State Capitol Visitor Center St. Francisville Visitor Center	22,165 8,852	26,385 9,390	-16.0% -5.7%
Parks, Attractions, & Museums	97,363	92,569	5.2%
<u>Cajun Country</u>			
Airport Passenger Boardings Lafayette Regional Airport Lake Charles Regional Airport	42,082 21,179	47,418 20,975	-11.3% 1.0%
Hotel-Motel Trend Lafayette Occupancy Rate December January	43.8 48.5	47.8 54.2	-8.4% -11.7%
CATEGORY	1999/00	1998/99	% +/-
CATEGORY Hotel-Motel Trend Lafayette Occupancy Rate February	1999/00 60.8	1998/99 67.4	% +/-
Hotel-Motel Trend Lafayette Occupancy Rate			
Hotel-Motel Trend Lafayette Occupancy Rate February Lake Charles Occupancy Rate December January	60.8 38.0 55.1	67.4 39.2 59.8	-9.8% -3.1% -7.9%
Hotel-Motel Trend Lafayette Occupancy Rate February Lake Charles Occupancy Rate December January February	60.8 38.0 55.1 68.3	67.4 39.2 59.8 75.4	-9.8% -3.1% -7.9% -8.4%
Hotel-Motel Trend Lafayette Occupancy Rate February Lake Charles Occupancy Rate December January February Vinton Visitor Center	60.8 38.0 55.1 68.3 8,005	67.4 39.2 59.8 75.4 46,510	-9.8% -3.1% -7.9% -8.4% -82.0%
Hotel-Motel Trend Lafayette Occupancy Rate February Lake Charles Occupancy Rate December January February Vinton Visitor Center Parks, Attractions, & Museums	60.8 38.0 55.1 68.3 8,005	67.4 39.2 59.8 75.4 46,510	-9.8% -3.1% -7.9% -8.4% -82.0%

Vidalia Visitor Center	6,252	5,806	7.7%
Parks, Attractions, & Museums	68,720	73,129	-6.0%
Sportsman's Paradise			
Airport Passenger Boardings Shreveport Regional Airport Monroe Regional Airport	81,575 27,011	87,357 28,422	-6.6% -5.0%
Hotel-Motel Trend Shreveport Occupancy Rate December January February	53.1 56.2 65.4	56.2 55.8 68.2	-5.5% 0.7% -4.1%
Monroe Occupancy Rate December January February	51.2 61.4 70.9	60.1 59.4 74.2	-14.8% 3.2% -4.4%
Greenwood Visitor Center Mound Visitor Center	47,837 38,855	45,844 36,811	4.3% 5.6%
Parks, Attractions, & Museums	126,030	150,780	-16.4%

Nationwide Travel Industry Indicators



Winter 1999-00 Nationwide Travel Industry Indicators (With percentage change from a year ago)

Category	December	January	February
Hotel-Motel Occupancy			
Actual	47.4%	51.0%	61.0%
%+/-	-3.7	-2.5	+0.2
Hotel-Motel Average Daily Rate	5.7	2.0	10.2
Actual	\$79.62	\$82.79	\$85.55
⁰ / ₀ +/-	+5.8	+3.2	+3.0
Airline Scheduled Passengers			
Domestic Enplanements (Millions)			
Actual	41.5	37.3	39.2
º/o+/-	+0.4	+0.0	+6.2
Airline Scheduled Passengers			
International Enplanements (Millions)			
Actual	3.9	4.1	3.9
⁰∕₀+/-	-2.0	-1.5	+8.8
U.S. Dollar Foriegn			
Exchange Rate (Index)			

93.2 +0.5	93.1 +1.5	Not Available
182.4	185.9	190.1
+5.1	+5.6	+6.4
	+0.5	+0.5 +1.5 182.4 185.9

Sources for nationwide indicators: US Travel Data Center, Smith Travel Research, Air Transport Association, and Travel Industry Indicators®.

The Louisiana Travel Pulse is a quarterly publication of the Louisiana Office of Tourism. This report is designed to inform the reader of current trends in the travel industry. Quotation and reproduction of this material is permitted with credit to the Louisiana Office of Tourism. Questions or comments can be directed to the Louisiana Office of Tourism Research staff:

Louisiana Office of Tourism Research Section Post Office Box 94291 Baton Rouge, La. 70804 Phone (504)342-8100